

March 2023 CCC Presentation

07 March 2023

September to December 2022 Hera Project CCC Presentation

ASX Code: AMI



Acknowledgement of Country

- Aurelia Metals Ltd respectfully acknowledges the Ngiyampaa Nation as the Traditional Custodians of this land – both past and present.
- We know this land has history, custodians and stories, spanning tens of thousands of years, that endure to this day.
- We pay our respects to Elders both past and present and we embrace their continued connections to this place.
- We commit to reconciling the past and working together in pursuit of knowledge and understanding as we seek to create a better future for all generations yet to come.









Safety, Health and Environment – September to December 22





Safety is at the core of our business

Work, Health and Safety - September to December 2022

Safety

- Zero non-negative drug tests for the period
- There were 2 positive breath tests recorded.
- A new Permit to work implementation planning was commenced following on from the roll out of the new isolation procedure.



Safety is at the core of our business

Work, Health and Safety - September to December 2022

3 Lag indicators

• There was one medical treated injury for the period and one lost time injury for the period The combined Hera Mine 12 TRIFR increaseed from 5.7 to 5.8 for end of December.

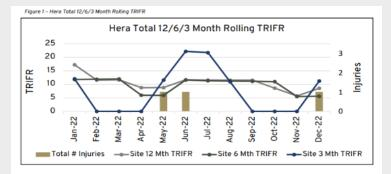
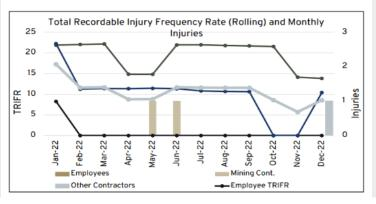


Figure 2 - Total Recordable Injury Frequency Rate (Rolling) and Monthly Injuries





Performance

Key Hera Operating Metrics

1

t	100,468	72,162	39%	172,630
t	97,684	73,475	33%	171,159
g/t	1.61	1.12	44%	1.40
%	1.61%	2.35%	-32%	1.93%
%	2.53%	3.36%	-25%	2.89%
%	88.8%	85.0%	4%	87.5%
oz	4,491	2,250	100%	6,742
t	1,437	1,574	-9%	3,011
t	2,274	2,242	1%	4,517
oz	4,175	2,182	91%	6,357
A\$M	24.5	25.4	4%	49.9
A\$M	(1.3)	1.7	179%	0.4
A\$M	2.0	2.0	4%	4.0
A\$M	(14.5)	(15.3)	-6%	(29.8)
A\$M	2.0	0	n/a	2.0
A\$/oz	2,556	6,317	60%	3,847
	t g/t % % % oz t t A\$M A\$M A\$M A\$M A\$M	t 97,684 g/t 1.61 % 1.61% % 2.53% % 88.8% oz 4,491 t 1,437 t 2,274 oz 4,175 A\$M 24.5 A\$M (1.3) A\$M (1.3) A\$M 2.0 A\$M (14.5) A\$M 2.0 A\$/oz 2,556	t 97,684 73,475 g/t 1.61 1.12 % 1.61% 2.35% % 2.53% 3.36% % 88.8% 85.0% oz 4,491 2,250 t 1,437 1,574 t 2,274 2,242 oz 4,175 2,182 A\$M 24.5 25.4 A\$M (1.3) 1.7 A\$M 2.0 2.0 A\$M (14.5) (15.3) A\$M 2.0 0 A\$/oz 2,556 6,317	t 97,684 73,475 33% g/t 1.61 1.12 44% % 1.61% 2.35% -32% % 2.53% 3.36% -25% % 88.8% 85.0% 4% oz 4,491 2,250 100% t 1,437 1,574 -9% t 2,274 2,242 1% oz 4,175 2,182 91% A\$M 24.5 25.4 4% A\$M (1.3) 1.7 179% A\$M 2.0 2.0 4% A\$M (14.5) (15.3) -6% A\$M 2.0 0 n/a





Environment & Community - September to December 2022





Social licence to operate

Seeking to deliver mutual benefit – September to December 2022

1 Community a critical stakeholder

- Labour was provided for clean-ups in the Nymagee township, big focus on weed spraying continuing.
- Contributions were made towards the housing of local Doctors

Water Solutions

• Following the significant rainfall during the month, back dam east that was built in 2013 was full and spilling over the spillway. The first time in the mines operation. This has enabled the mine to turn off the majority of the bores to the west to wards Burthong Road.



Environmental Incidents, Complaints & Initiatives – September to December 2022

Environmental Incidents

- The were 5 internally "company only" environmental incidents during the reporting period:
- 2 wildlife deaths in a dam at Federation. Netting to be installed to minimise reoccurrence
- 2 minor spills, 1 in store yard 1 in process plant. Both spills cleaned up without issue.
- 1 instance of waste rock being placed outside an approved area. Rock was picked up and moved to approved area

All related to the pipe to UG thickener burst into the bund. The pipe has now been replaced and sleeved to provide additional protection

Complaints

• There were no complaints received during the period.



Environmental Incidents, Complaints & Initiatives – September to December 2022

3 Environmental Initiatives

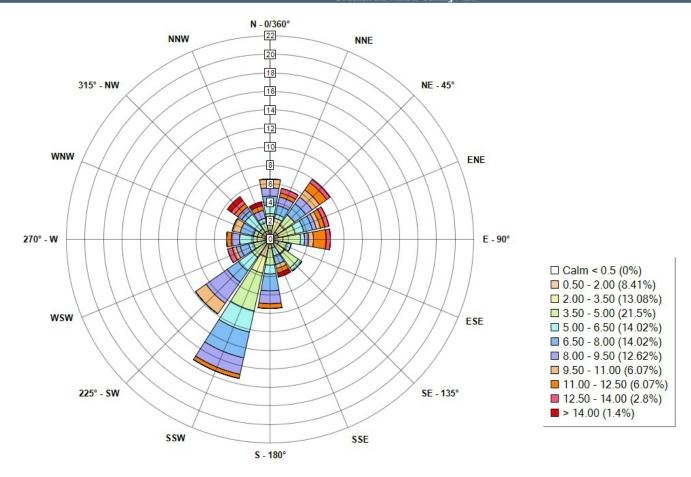
- An amendment has been lodged with the EPA to seek approval to modify the ground water monitoring program. Level monitoring will continue monthly however sampling will be conducted annually. Since the mine commenced operation there has been minimal change to water chemistry as expected.
- Trial of the use of coconut logs for erosion prevention has shown to be successful on the edge of the bore access road. Erosion as been slow and the area is revegetating naturally



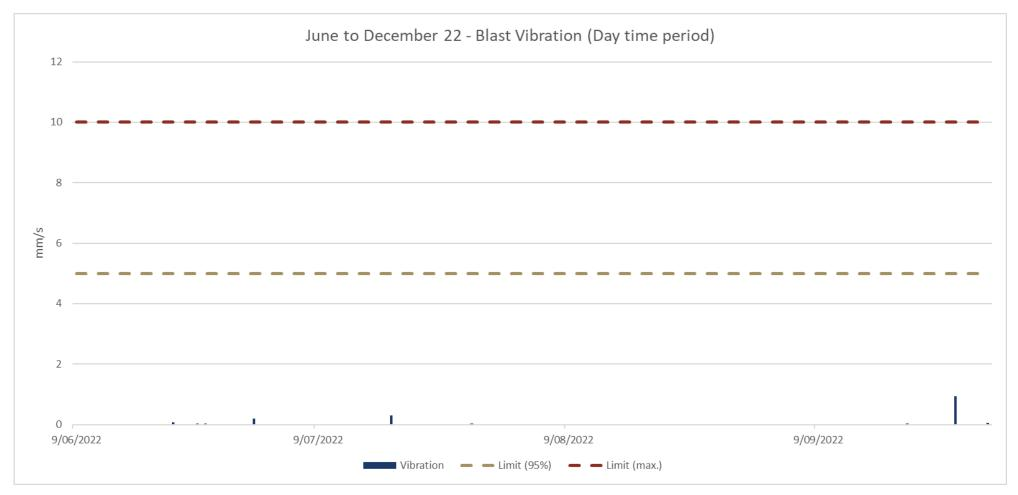
Environmental Monitoring – June to December 2022

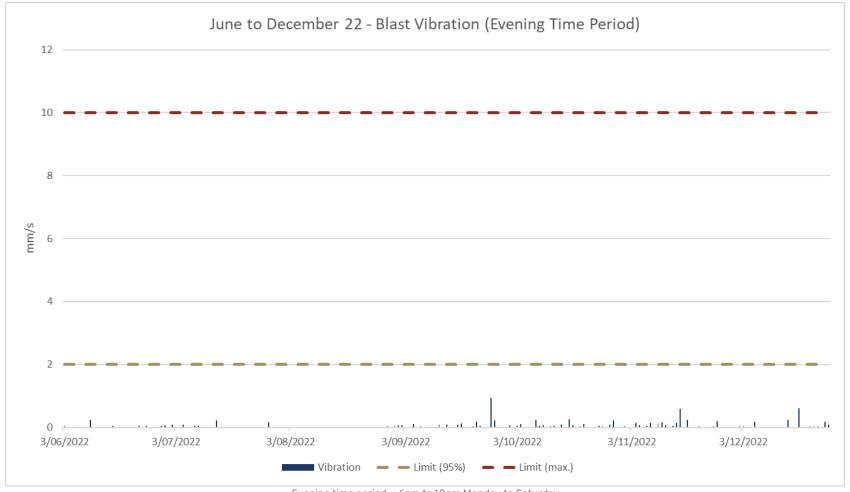
Wind Rose Report for: Hera Resources - Daily Summary

VWDIR Inst. Wind Direction and VWSP Inst. Wind Speed in km/h Period: 2022-06-01 00:00 to 2022-12-31 23:59 Direction the Wind is Coming From

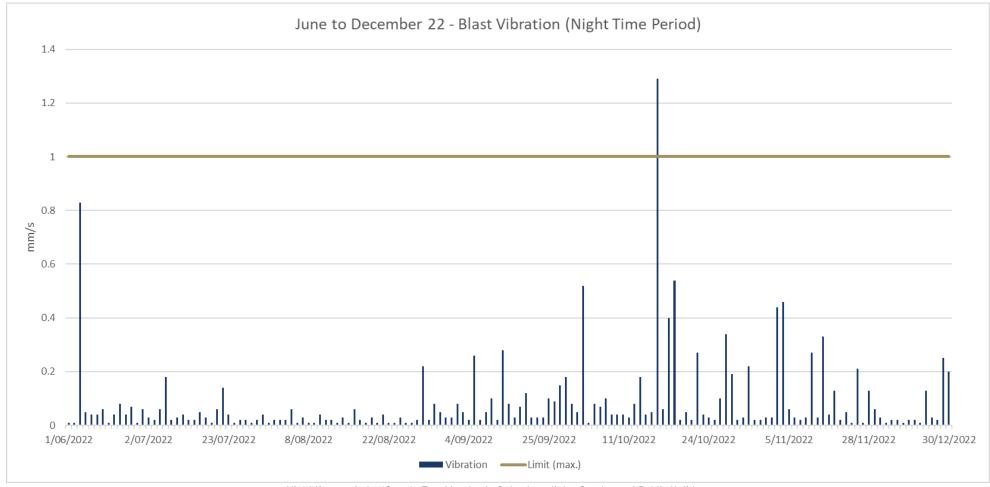




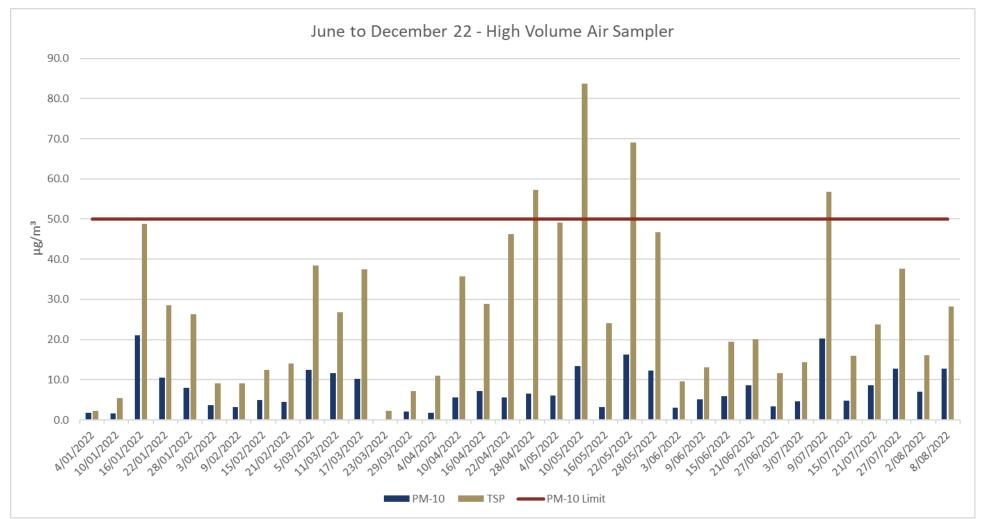




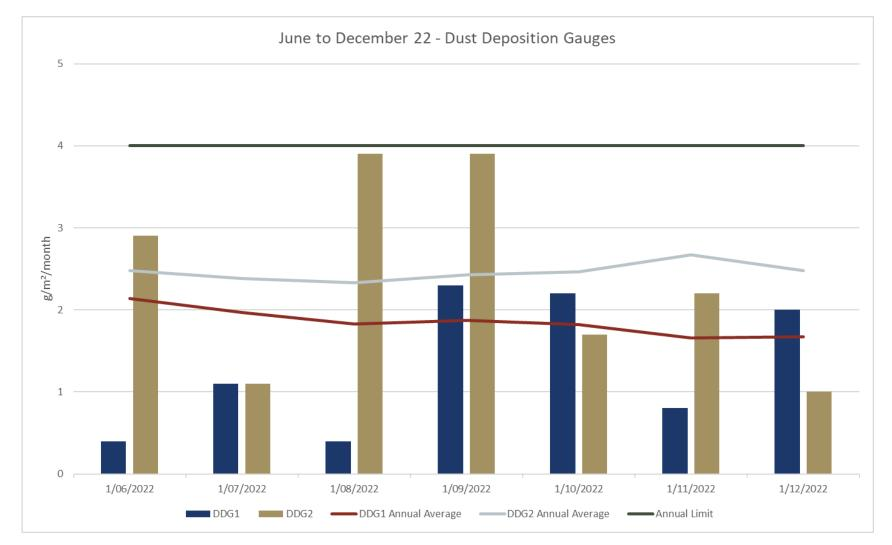




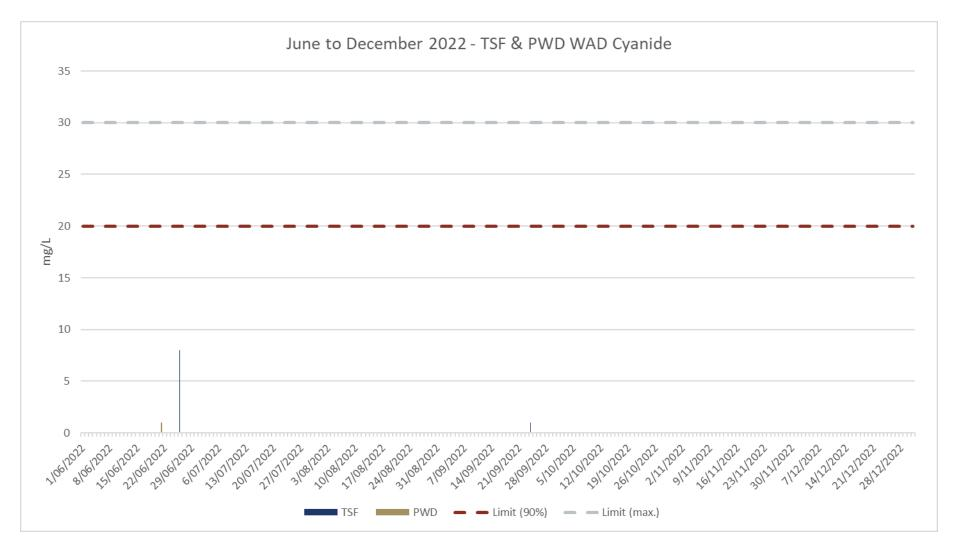




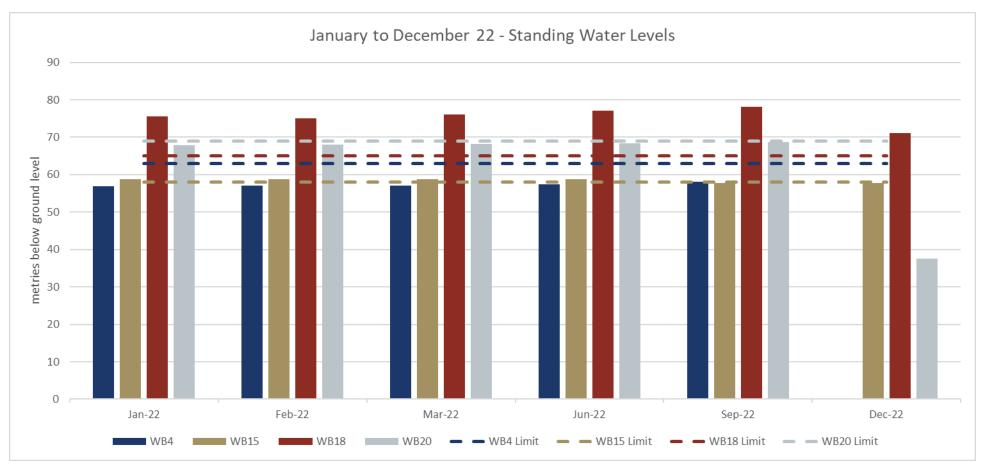




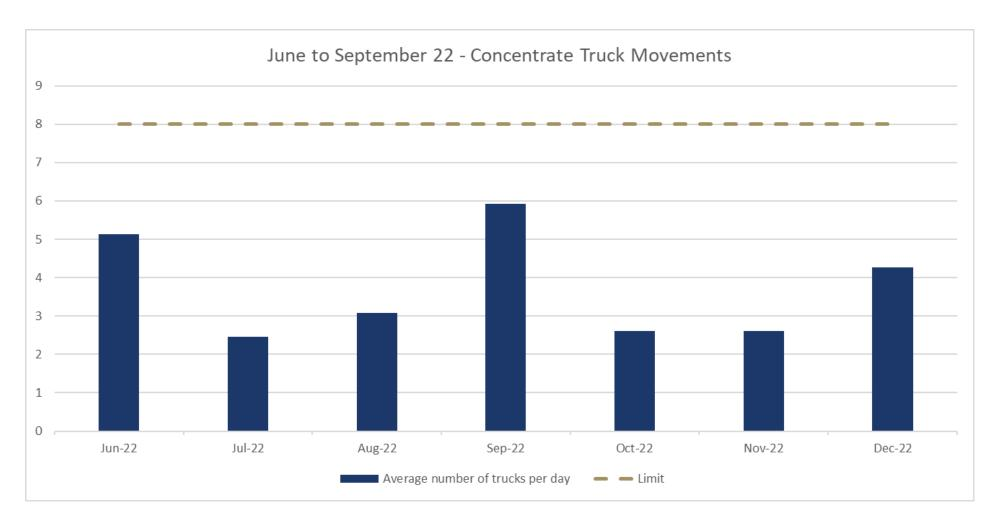














Projects Update September to December 22





Federation Project

September to December 2022

- 1 Federation Exploration Decline Program:
 - Site is on care and maintenance with no mining or exploration activities occurring.
 - Clearing has been carried out to enable the installation of the Hera to Federation pipeline
 - De-watering was ongoing through the use of evaporation misters. This program will be suspended once the pipeline is commissioned.
 - Fencing along the Burthong Road on the Four Corners property was completed to enable the cattle grid to be removed on Burthong Road.



CONTACT

T: +61 7 3180 5000 E: office@aureliametals.com.au

Level 17, 144 Edward Street BRISBANE QLD 4000

GPO Box 7 BRISBANE QLD 4001

aureliametals.com.au



